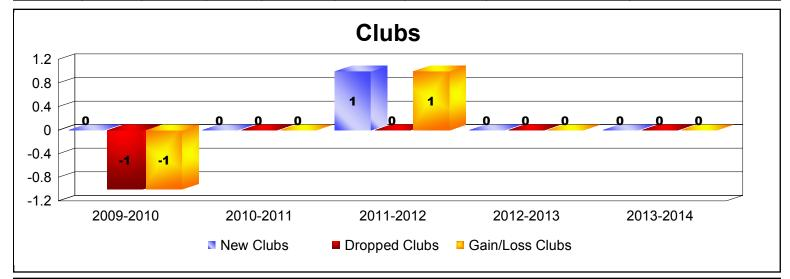
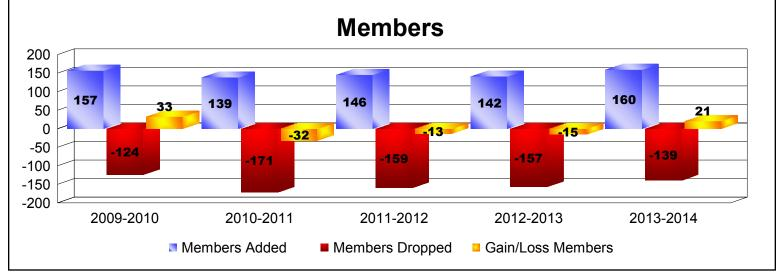
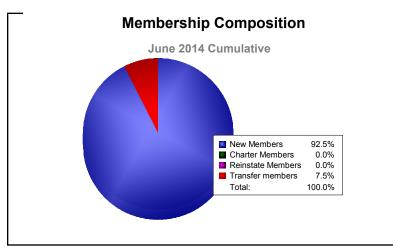
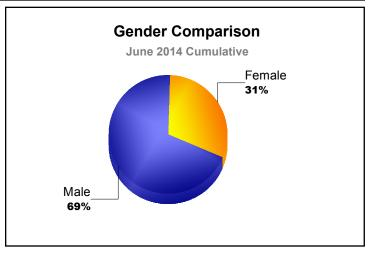
District 201T1 As of June 2014 Cumulative

Year	New Clubs	Dropped Clubs	Gain/ Loss Clubs	New Members	Charter Members	Reinstate Members	Transfer Members	Total Member Added	Total Members Dropped	Gain/ Loss Members
2009-2010	0	-1	-1	134	0	12	11	157	-124	33
2010-2011	0	0	0	128	0	1	10	139	-171	-32
2011-2012	1	0	1	97	28	8	13	146	-159	-13
2012-2013	0	0	0	131	1	6	4	142	-157	-15
2013-2014	0	0	0	148	0	0	12	160	-139	21
Average	0	0	0	128	6	5	10	149	-150	-1









MBR0065 Page 1 of 1 9/2/2014 12:30:01PM